



EURO FRAMELESS

Product Catalog 2024

www.highlandcabinetryco.com



Highland Cabinetry Colorado is a world-leading cabinet manufacturer and committed to our customers in stocking the largest kitchen and bathroom cabinet inventory in the region!



FOLLOW US ON SOCIAL MEDIA

SHOWROOM, EURO & SALES

Mon-Fri: 8AM - 5PM Saturday: 9AM - 2PM

14501 E. Moncrieff Pl Aurora, CO 80011

303.576.6677

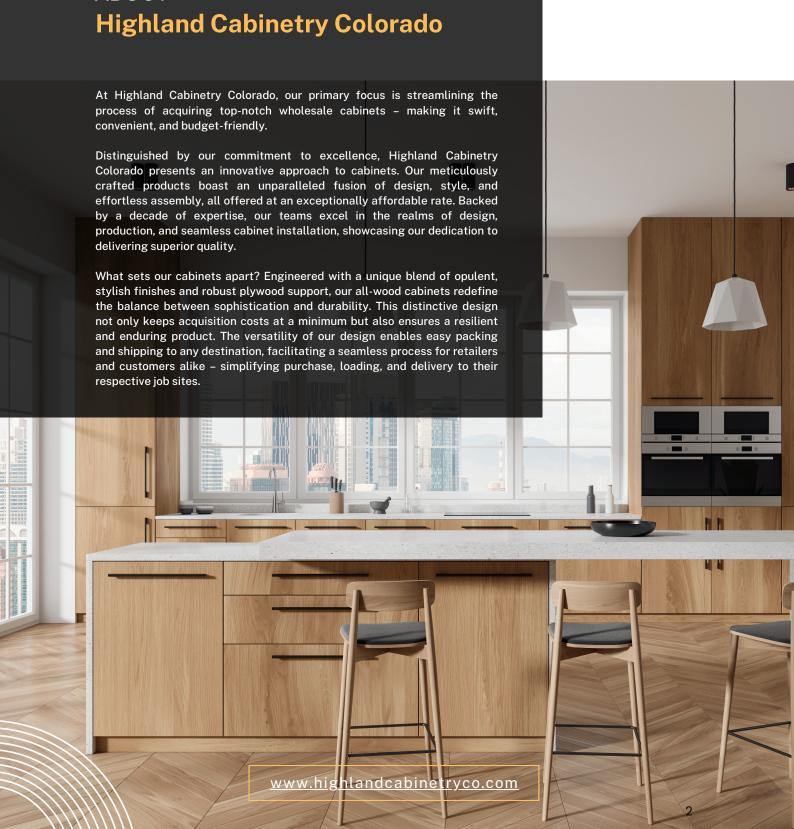
DISTRIBUTION CENTER

Mon-Fri: 8AM - 5PM Saturday: 9AM - 2PM

8251 Quintero St. Commerce City, CO 80022

303.576.6677 x201

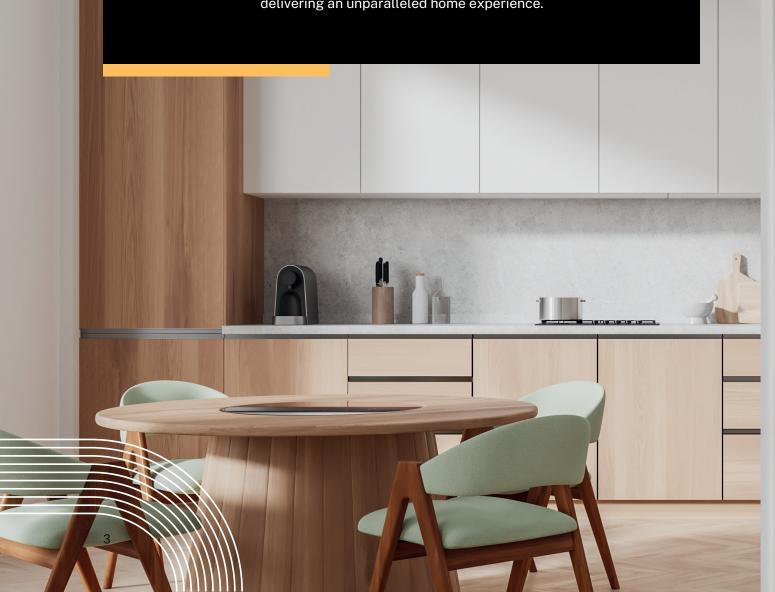


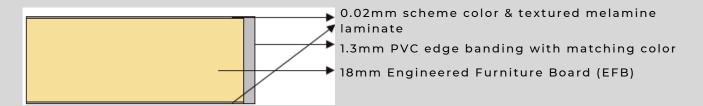





Frameless Collection

Presenting Highland Cabinetry Colorado's exclusive Frameless Collection – a novel range of European-styled cabinets meticulously crafted to enhance your kitchen and bathroom areas. Constructed with enduring melamine in the Classic doors and utilizing engineered furniture board in the Deluxe doors, these cabinets showcase modern frameless design that maximizes space efficiency while ensuring robust and refined aesthetics. The discreet hinges and full-overlay doors contribute to the sleek lines and minimalist allure characteristic of European cabinetry, bringing both style and practicality to your everyday life. At Highland Cabinetry Colorado, our dedication lies in crafting living spaces that seamlessly merge sophistication and innovation. This line exemplifies our commitment, offering adaptable cabinetry solutions for contemporary living. Enhance your living space with Highland Cabinetry Colorado – a fusion of superior craftsmanship and contemporary design, delivering an unparalleled home experience.





Product Specifications - Classic Series Doors							
Core Material	Material EPA Title VI compliant partical board						
Coating Finish	inish 0.03 mm malamina laminata						
Back Finish 0.02mm melamine laminate							
Edge Banding	1.3mm PVC edge banding with matching color & texture						
96000	Environemntally friendly material						
Continue	Significant cost advantage						
Features	Vivid wood texture & color						
	Never fading, no color difference between doors						



Product Specifications - Deluxe Series PET Doors						
Core Material	EPA Title VI Compliant medium density fiberboard					
Coating Finish	0.45mm PET (polyurethane terephthalate) laminate					
Back Finish	0.02mm white melamine laminate					
Edge Banding	1.3mm PVC laser edge banding with matching color.					
2000	Moisture resistance, acid and alkali tolerant.					
Features	High gloss & vivid color finishes. Easy to clean.					
reatures	Antibacterial, safe for direct food contact.					
	Never fading, no color difference between doors.					

COLLECTION STRUCTURE

Highland Cabinetry is designed for lasting use, crafted with care to meet precise standards using engineered furniture board. Our European Frameless collection features fully adjustable hinges and drawer glides with soft-close technology for a touch of luxury. We keep it simple yet reliable, ensuring that this line brings a touch of enduring style and convenience to your spaces.



Cabinet Structure

- 1. Door Panel
- 2. 6-way adjustable soft-close hinge
- 3. 3/4"(18mm) melamine laminated shelf
- 4. 1/4" (6mm) back panel with top and bottom enforced rail
- 5. 3/4"(18mm) engineered furniture board side panels with toe kick
- 6. 5/8"(16mm) melamine laminated bottom & back panels of the drawer
- 7. Premium metal drawers with 90° sides
- 8. Confirmat connecting system for easy and more durable assembly
- 9. Full access 6-way adjustable soft-close drawer system

THIS LIMITED WARRANTY IS SUBJECT TO ALL LIMITATIONS, EXCLUSIONS, DISCLAIMERS, APPROVAL, AND PROCEDURES.

As a direct manufacturer, Highland Cabinetry Colorado "HCC" is confident in the cabinets we sell. We stand behind our products and offer a one-of-a-kind Limited Lifetime Warranty. FIRST year immediate claim processing. Two (2) years + will have a 6-12 week lead time for processing. Proof of Purchase AND a Warranty Claim Form must be presented to begin the warranty claim process. If you have a warranty claim, please contact Highland Cabinetry Colorado at 303-576-6677 and fill out the Warranty Claim Form with a detailed description and pictures of the defects or damage you are experiencing with our products. Email the form, pictures, and details to warranty@highlandcabinetryco.com and upon receiving your email, we will let you know of our decision to repair or replace the defective product. DO NOT PROCEED TO THE NEXT STEP WITHOUT THE PRIOR WRITTEN CONSENT OF HIGHLAND CABINETRY COLORADO. HCC will be responsible for all shipping and handling fees if a valid claim is approved. Return of defective product, at the customer's expense, IS required for a replacement to be issued.

For a period of ONE YEAR from the original purchase date, HCC warrants to the original purchaser that cabinetry, door hinges, and drawer glides will be free from defects in material and workmanship under normal use and service. We will process these first-year claims as promptly as possible. This warranty is not transferable and only applicable to product used for single family owner occupied residential purposes. This warranty does not cover normal wear and tear, damage or defects caused by accidents, misused, or abused items, mishandled or improperly installed items, improperly stored items, customized or modified items, or items that are subject to extreme temperature or moisture level.

Upon entering the SECOND year, this warranty is extended to a Lifetime Warranty and all warranty claims processes will remain in effect. Proof of Purchase required. Please allow a 6–12-week lead time for processing these claims. These processing times for HCC warrants to the original purchaser that cabinetry, door hinges, and drawer glides will be free from defects in material and workmanship under normal use and service. Covers all products that are still available in our inventory and/or not discontinued.

Natural woods may vary in color and grain pattern. Just as no two trees are alike, no two pieces of wood are alike. The variation in color and grain pattern in the wood adds to its natural beauty and is not considered an imperfection. Environmental factors, including but not limited to artificial / natural light, moisture, cleaners, smoke, etc. may cause the darkening or mellowing of the cabinet over time. This is a natural process and can be expected. This warranty does not cover the natural aging or darkening / mellowing of wood color, the inherent growth characteristics of, or variation in wood.

Wood is wood, expansion and contraction still happens year after year as it compensates and adjusts to ever changing atmospheric humidity and temperature conditions. Therefore, warping of less than 1/4" is not considered a defect. The purchaser agrees to let doors that are warped 1/4" or more to hang for two seasons before replacement is requested. Typically, a door will return to its normal flat position once it is acclimated to temperature, and humidity conditions. Prior to requesting a replacement for a warped door, please be sure the door has been installed properly and hinges are adjusted correctly.

LIMITED LIFETIME WARRANTY POLICY

Stain variations: since no two trees are the same, wood is a unique material with natural variations in grain, texture, and color. These variations may also cause considerable differences between old samples and new cabinets. Please Note: Newly produced cabinets will never be the same color as aged samples or cabinets. Color changes may occur in the finished wood products. As a result of exposure to light and other elements which are part of the aging process. These material variations and changes are not covered by this warranty.

Some of the cabinet lines feature a glazed finish which accentuates the door and drawer front profiles. This glaze is hand applied over a stain or paint and may, due to the nature of application, consist of random drips, runs, etc. As glazing is a hand applied process there will be variations in color and appearance from door to door and cabinet to cabinet. This is not considered a defect and is considered normal with hand applied finishes. Cabinet lines with painted surfaces may show fractures in the paint at the joints. This is normal and is not considered a defect.

At our discretion, we may elect to repair or replace a cabinet with a functionally equivalent product covered by this warranty. Some replacement parts are subject to stock availability and may differ from original parts received. Return of defective product IS required for a replacement to be issued. Repair parts or replacement parts are at the expense of Highland Cabinetry Colorado. This warranty does not include or cover the cost of installation, adjustments, removal, subsequent damage, or transportation of the defective product. This is regardless of whether work was performed by a contractor, service company, or yourself. To obtain service under this warranty, please contact the business from whom you purchased this product. A copy of the original purchaser's dated receipt must be submitted with all claims to preserve rights under this warranty.

This warranty is non-transferable. Highland Cabinetry Colorado reserves the right to inspect the claimed defective cabinets. No returns, replacements or repairs may be made without prior written consent.

This warranty is the sole warranty of Highland Cabinetry Colorado. No dealer, distributor or agent possesses any authority whatsoever to modify or enlarge the above warranty in any way.









DELUXE COLORS



GLOSS WHITE

Gloss White redefines cabinet design with its modern, seamless profile. This option exudes timeless sophistication, perfect for elevating kitchens and bathrooms with durability and easy maintenance.



MATTE GREY

Matte Grey brings modern elegance to your kitchen or bathroom with its muted matte grey finish. Perfect for contemporary designs, it adds sophistication and a calming ambiance to your space.



Matte White cabinets feature modern sophistication in matte white. Ideal for kitchen or bathroom remodels, adding a timeless and fresh touch to contemporary designs

CLASSIC FINISHES

NATURAL OAK

Elevate your remodel with Natural Oak – a seamless, timeless cabinet design in light natural wood finish for sophistication, durability, and easy maintenance in kitchens and bathrooms.



WALNUT

Perfect for kitchens and bathrooms, they exude enduring charm while keeping maintenance hassle-free. Let your space reflect your unique style with a touch of Walnut sophistication.



Deluxe (engineered furniture board) - Classic (melamine)

CUSTOM FINISHES & COLORS




HG = HIGH GLOSS | SM = SUPER MATTE | Please contact us for details.



Gloss White





Matte Grey






Matte White



Natural Oak





Walnut





Base Cabinet	ltem	Вох	Classic	Deluxe	Custom Classic	Custom Deluxe
	B12	401	40	81	97	147
	B15	425	49	99	119	180
	B18	448	57	115	138	209
	B21	473	66	132	158	240
	B24	517	77	155	186	282
	*One drawer o	no door ot	do.			

One drawer one door style

^{*}Drawer hardware price is included in BOX price

Base Cabinet	ltem	Вох	Classic	Deluxe	Custom Classic	Custom Deluxe
	B24DD	517	77	155	186	282
	B27	540	86	173	207	315
	B30	563	95	189	227	344
	B33	585	103	206	247	375
	B36	610	112	223	268	406

^{*}One drawer double doors style

^{*}Drawer hardware price is included in BOX price

2-Drawers Base Cabinet	ltem	Вох	Classic	Deluxe	Custom Classic	Custom Deluxe
	2DB12	523	40	81	97	147
	2DB15	547	49	99	119	180
	2DB18	573	57	115	138	209
	2DB21	597	66	132	158	240
	2DB24	619	74	148	178	270
	2DB27	645	83	166	200	303
	2DB30	669	91	182	219	332
	2DB33	694	100	200	239	363
	2DB36	718	108	217	260	394
	*Two equal hei	ht drawers	s style (15")			

Two equal height drawers style (15")

^{*}Drawer hardware is separately packed

3-Drawers Base Cabinet	ltem	Вох	Classic	Deluxe	Custom Classic	Custom Deluxe
	3DB12	658	44	87	105	159
	3DB15	691	52	105	125	190
	3DB18	722	61	122	146	221
	3DB21	751	69	139	166	252
	3DB24	784	77	155	186	282
	3DB30	845	95	189	227	344
	3DB36	907	112	223	268	406
	*6". 12" & 12" h	eight draw	ers seamen	ted from tor)	

^{*6&}quot; height drawer and 24" height door

^{*6&}quot; height drawer and 24" height doors

^{*}Drawer hardware price is included in BOX price

^{*}Drawer hardware price is included in BOX price

^{*}Drawer hardware is separately packed



Base Full Door Cabinet	ltem	Вох	Classic	Deluxe	Custom Classic	Custom Deluxe
	B09FHD	246	29	57	68	104
	B12FHD	261	37	74	89	135
	B15FHD	278	45	90	108	164
	B18FHD	295	54	108	130	197
	B21FHD	312	62	124	149	226
	B24FHD	349	74	148	178	270
	*Full beight one	-l				

^{*}Full height one door style

Base Cabinet - Pull Out Trash Can	ltem	Вох	Classic	Deluxe	Custom Classic	Custom Deluxe
	BWBK	295	54	108	130	197



Base Full Door Cabinet	Item	Вох	Classic	Deluxe	Custom Classic	Custom Deluxe
24	B24FHDD	349	74	148	178	270
	B27FHD	365	83	166	200	303
	B30FHD	383	91	182	219	332
	B33FHD	399	100	200	239	363
	B36FHD	415	108	217	260	394

^{*}Full height double doors style

Sink Base Cabinet	ltem	Вох	Classic	Deluxe	Custom Classic	Custom Deluxe
	SB30	314	95	189	227	344
	SB33	323	103	206	247	375
	SB36	333	112	223	268	406
	SB39	366	121	242	291	441
	*6" height false	drawer na	nel on ton			

^{*6&}quot; height false drawer panel on top

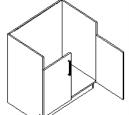
Trash Kit 512

^{*}Only available in 18 inch

^{*}Double doors style



Special Sink Base Cabinet	ltem	Вох	Classic	Deluxe	Custom Classic	Custom Deluxe
	FSM36	422	83	166	200	303



^{*} FSM is for Farm/Apron Sink,

Comer Sink Base Cabinet	ltem	Вох	Classic	Deluxe	Custom Classic	Custom Deluxe
	CSB36	694	54	108	130	197

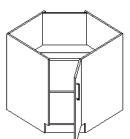
Box

Classic

Deluxe

70

99



*Corner sink base: 36" on both sides from the wall

Custom

Classic

84


119

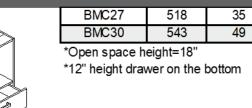
Custom

Deluxe

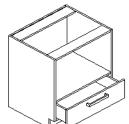
128

180





ltem



Base Spice Rack Cabinet	ltem	Вох	Classic	Deluxe	Custom Classic	Custom Deluxe
	SP09L	523	29	57	68	104
	SP09R	523	29	57	68	104
	SP12L	569	37	74	89	135
	SP12R	569	37	74	89	135

^{*}Door and Hardware is preassembled with box

^{*} Door Height: 18"

^{*}Price of hardware is included



Custom Base Lazy Susan Cabinet Item Box Classic Deluxe Classic Deluxe BLS33 698 57 115 209 138 BLS36 751 74 148 178 270




*Price of Lazy Susan hardware is not included

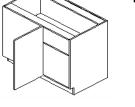




Base Blind Corner Cabinet	ltem	Вох	Classic	Deluxe	Custom Classic	Custom Deluxe
	BBC42	540	54	108	130	197
	BBC42 Filler		28	56	67	102



^{*}Cabinet box is L/R reversiable



BBCSwin	
g out-R	894
BBCSwin	
g out-L	894



Wall Cabinet 30"H & 36"H	Item	Вох	Classic	Deluxe	Custom Classic	Custom Deluxe
	W1230	205	37	74	89	135
	W1530	221	45	90	108	164
	W1830	238	54	108	130	197
	W2130	255	62	124	149	226
	W2430	292	74	148	178	270
	W1236	223	44	88	106	161
	W1536	239	54	108	130	197
	W1836	257	65	130	156	237
	W2136	275	74	148	178	270
	W2436	313	88	176	211	320
	*One door style					

^{&#}x27;One door style

51

62

74

86

102

Deluxe

103

124

148

173

203

Classic

149

178

207

244

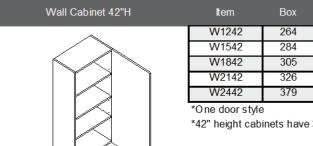
Deluxe

226

270

315

370



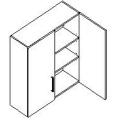
^{*42&}quot; height cabinets have 3 adjustable shelves

^{*30&}quot; and 36" height cabinets have 2 adjustable shelves



Wall Cabinet 30"H & 36"H

Custom Item Deluxe Deluxe W2430DD 292 74 148 270 178 W2730 308 83 166 200 303 W3030 326 91 182 219 332 W3330 341 100 200 239 363 W3630 358 108 217 260 394



	W2436DD	313	88	176	211	320
ı	W2736	330	98	197	236	358
ı	W3036	347	108	217	260	394
Ī	W3336	364	119	238	285	432
Ī	W3636	380	129	257	309	469

^{*}Double doors style

^{*30&}quot; and 36" height cabinets have 2 adjustable shelves



ltem	Вох	Classic	Deluxe	Custom Classic	Custom Deluxe
W2442DD	379	102	203	244	370
W2742	399	113	226	271	412
W3042	418	125	250	300	455
W3342	440	137	275	329	500
W3642	460	149	298	358	543

^{*}Double door style

^{*42&}quot; height cabinets have 3 adjustable shelves



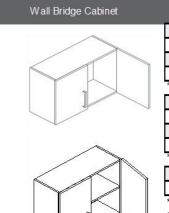
Item	Вох	Classic	Deluxe	Custom Classic	Custom Deluxe
W361224	318	48	95	114	173
W361524	334	57	115	138	209
W361824	352	68	136	163	247
W362124	371	77	155	186	282
*No shelf		-			
W302424	415	74	148	178	270

176

320

W362424

459



Item	Вох	Classic	Deluxe	Custom Classic	Custom Deluxe
W3012	201	40	81	97	147
W3015	212	49	99	119	180
W3018	221	57	115	138	209
W3021	233	66	132	158	240
*No shelf					
W3612	219	48	95	114	173
W3615	231	57	115	138	209

VV 30 10	240	00	130	103	241
W3621	254	77	155	186	282
*No shelf					
W3024	274	74	148	178	270
W3624	298	88	176	211	320

^{*}Double door style

^{*}Double door style

^{*24&}quot; height cabinets have one shelf

^{*24&}quot; height cabinets have one shelf

^{*}All other height cabinets have no shelf



Aluminum Frame Glass Door



Item	Вох	Classic	Deluxe	Custom	Custom
IIGIII	DOX	Classic	Deluxe	Classic	Deluxe
W1530GD	221	78	156	187	284
W1536GD	239	89	178	213	323
W1542GD	284	101	201	242	367
W1830GD	238	87	174	209	316
W1836GD	257	99	199	238	361
W1842GD	305	112	223	268	406
W3030GD	326	156	312	374	567
W3036GD	347	178	355	426	647
W3042GD	418	201	403	483	733
W3630GD	358	174	348	417	633
W3636GD	380	199	397	477	723
W3642GD	460	223	447	536	813

Wall Blind Comer Cabinet

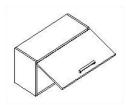


ltem	Вох	Classic	Deluxe	Custom Classic	Custom Deluxe
WBC3030	340	57	115	138	209
WBC3036	371	68	136	163	247
WBC3042	413	77	155	186	282

WBC3030 Filler	28	56	67	102
WBC3036 Filler	34	68	82	124
WBC3042 Filler	39	79	95	144

^{*15&}quot; width doors and 6" width filler

Wall Single Lift Cabinet



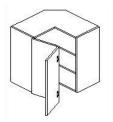
 Item	Вох	Classic	Deluxe	Custom Classic	Custom Deluxe
WL3012	159	37	74	89	135
WL3612	176	44	88	106	161

WL3015	169	45	90	108	164
WL3615	188	54	108	130	197
14/1 0040	404	F 4	400	400	407

WL3018
 181
 54
 108
 130
 197

 WL3618
 199
 65
 130
 156
 237

Wall Lazy Susan Cabinet



Item	Вох	Classic	Deluxe	Custom Classic	Custom Deluxe
WLS2430	534	74	148	178	270
WLS2436	567	88	176	211	320
WLS2442	654	102	203	244	370

^{*}Two attached doors

^{*}Cabinet box is L/R reversiable

^{*30&}quot; & 36" height cabinets have 2 shelves

^{*42&}quot; height cabinets have 3 shelves

^{*}One door, lift up style

^{*30&}quot; & 36" height cabinets have 2 shelves

^{*42&}quot; height cabinets have 3 shelves



Wall Diagonal Cabinet	Item	Вох	Classic	Deluxe	Custom Classic	Custom Deluxe
	WDC2430	442	54	108	130	197
	WDC2436	475	65	130	156	237
	WDC2442	568	74	148	178	270

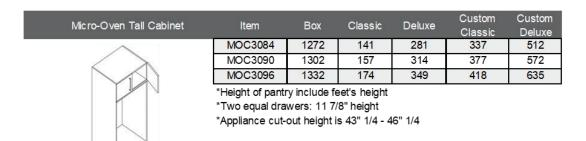
^{*30&}quot; & 36" height cabinets have 2 shelves

Pantry Cabinet	Item	Вох	Classic	Deluxe	Custom Classic	Custom Deluxe
	PC1884	766	156	312	374	567
	PC1890	794	165	331	397	602
	PC1896	823	175	351	421	638
	PC2484	909	216	431	518	785
	PC2490	940	229	459	551	835
	PC2496	968	243	485	583	884
	*Llaight of pant	n in aluda f	antla baimbt		•	

^{*}Height of pantry include feet's height

Pantry Cabinet	Item	Вох	Classic	Deluxe	Custom Classic	Custom Deluxe
	PC2484DD	909	216	431	518	785
	PC2490DD	940	229	459	551	835
	PC2496DD	968	243	485	583	884
I YN I	PC3084	999	263	526	632	958
	PC3090	1029	280	561	673	1020
	PC3096	1060	297	595	714	1082
	*Height of pantr	y include fe	eet's height			

^{*}Quadruple doors style, lower doors are 49 1/2" height



^{*42&}quot; height cabinets have 3 shelves

^{*}Hinge open angle=45°

^{*}Double doors style, lower doors are 49 1/2" height



Oven Tall Cabinet	ltem	Вох	Classic	Deluxe	Custom Classic	Custom Deluxe
_	DOC3084	1052	103	206	247	375
	DOC3090	1057	120	240	288	437
	DOC3096	1102	137	275	329	500

^{*}Height of pantry include feet's height

Vanity Base Cabinet	ltem	Вох	Classic	Deluxe	Custom Classic	Custom Deluxe
_	VB12	398	40	81	97	147
	VB15	402	49	99	119	180
	VB18	425	57	115	138	209
	VB21	447	66	132	158	240

^{*}One drawer one door style

^{*}Drawer hardware price is included in BOX price

Vanity 3-Drawers Base Cabinet	ltem	Вох	Classic	Deluxe	Custom Classic	Custom Deluxe
	VDB12	642	44	87	105	159
	VDB15	672	52	105	125	190
	VDB18	701	61	122	146	221
	VDB21	732	69	139	166	252
	VDB24	762	77	155	186	282

^{*6&}quot;,12" & 12" height drawers segmented from top

^{*}Drawer hardware is separately packed

Vanity Sink Base Cabinet	Item	Вох	Classic	Deluxe	Custom Classic	Custom Deluxe
	VSB24	275	77	155	186	282
_	VSB24DD	275	77	155	186	282
	VSB27	282	86	173	207	315
	VSB30	292	95	189	227	344
	VSB33	303	105	209	251	380
	VSB36	309	112	223	268	406

^{*6&}quot; height dummy drawer panel on top

^{*}Single drawer: 12" height

^{*}Appliance cut-out height is 52 1/4"

^{*6&}quot; height drawer and 24" height door

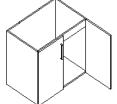
^{*}Drawer hardware price is included in BOX price

^{*}Double doors style (except VSB24 single door)



Floating Vanity Base Cabinet	ltem	Вох	Classic	Deluxe	Custom Classic	Custom Deluxe	
*	FVB24	326	61	122	146	221	ı





FVB24DD	326	61	122	146	221
FVB30	347	67	135	162	246
FVB36	357	74	148	178	270

^{*}Two full height doors

Floating Vanity Drawer Cabinet	Item	Вох	Classic	Deluxe	Custom Classic	Custom Deluxe
	FVD12	507	34	68	82	124
	FVD15	536	40	81	97	147
	FVD18	565	48	95	114	173
	FVD21	593	54	108	130	197
	FVD24	615	61	122	146	221
	FVD27	641	68	136	163	247
	FVD30	668	74	148	178	270
	FVD33	694	81	162	195	296
	FVD36	720	88	176	211	320

^{*}Two equal height (12") drawer fronts

^{*}Drawer hardware is separately packed



^{*}Upper drawers apply normal height drawer hardware

^{*}Drawer hardware price is included in BOX price



Accessory MSRP List

Island Base Panel	ltem	Classic	Deluxe	Custom Classic	Custom Deluxe	Size
	IBEP24	88	176	211	320	25 5/8" x 34 1/2"
	IBEP36	126	253	303	460	37 5/8" x 34 1/2"
	IBEP48	166	333	399	605	49 1/2" x 34 1/2"

^{*} Same material as door panel, 3/4" thickness

Match End Panel	ltem	Classic	Deluxe	Custom Classic	Custom Deluxe	Size
	BFD22	76	151	181	275	21 3/4" x 34 1/2"
	BFD25	88	176	211	320	25 5/8" x 34 1/2"
	FD1330	39	78	93	142	12 3/4" x 30"
	FD1336	45	90	108	164	12 3/4" x 36"
	FD1342	53	106	128	194	12 3/4" x 42"
	REP8425	199	398	478	724	25" x 84 x 3/4"
	REP9025	212	425	510	773	25" x 90 x 3/4"
	REP9625	227	454	545	826	25" x 96 x 3/4"
	PNL34.5x96x3/					
	4	317	634	760	1153	

^{*} Same material as door panel, 3/4" thickness

Filler	ltem	Classic	Deluxe	Custom Classic	Custom Deluxe
	WF330	14	29	34	52
	WF336	18	35	42	64
	WF342	19	39	47	71
	WF630	28	56	67	102
	WF636	34	68	82	124
	WF642	39	79	95	144
	WF396	45	89	107	163
	WF696	90	181	217	329
	*One extra pane	l is provide	d per filler		

^{*}Same material as door panel




ltem	MSRP
ROT15	191
ROT18	205
ROT21	220
ROT24	234
ROT27	248
ROT30	263
ROT33	278
ROT36	293

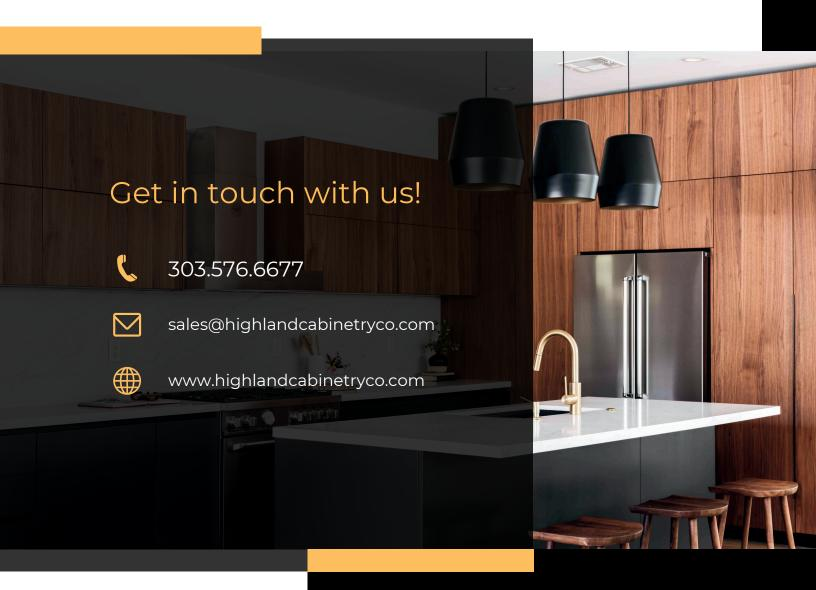
^{*}Item number indicates applicable cabinet width

Floating Shelf	ltem	Classic	Deluxe	Custom Classic	Custom Deluxe
	FS30	169	247	406	450
<u> </u>	FS36	206	319	495	581
30736*					

Toe Kick	ltem	Classic	Deluxe	Custom Custom Classic Deluxe		
	TK8	50	101	121	183	

https://highlandcabinetryco.com/







Showroom, Sales & Euro Warehouse

14501 E Moncrieff Pl Aurora, CO 80011

Distribution Center

8251 Quintero St, Commerce City, CO 80022



WWW.HIGHLANDCABINETRYCO.COM