



# **EURO FRAMELESS**

Product Catalog 2024

www.highlandcabinetryco.com



Highland Cabinetry Colorado is a world-leading cabinet manufacturer and committed to our customers in stocking the largest kitchen and bathroom cabinet inventory in the region!



### FOLLOW US ON SOCIAL MEDIA

#### SHOWROOM, EURO & SALES

Mon-Fri: 8AM - 5PM Saturday: 9AM - 2PM

14501 E. Moncrieff Pl Aurora, CO 80011

303.576.6677

#### **DISTRIBUTION CENTER**

Mon-Fri: 8AM - 5PM Saturday: 9AM - 2PM

8251 Quintero St. Commerce City, CO 80022

303.576.6677 x201

https://highlandcabinetryco.com/

### ABOUT Highland Cabinetry Colorado

At Highland Cabinetry Colorado, our primary focus is streamlining the process of acquiring top-notch wholesale cabinets – making it swift, convenient, and budget-friendly.

Distinguished by our commitment to excellence, Highland Cabinetry Colorado presents an innovative approach to cabinets. Our meticulously crafted products boast an unparalleled fusion of design, style, and effortless assembly, all offered at an exceptionally affordable rate. Backed by a decade of expertise, our teams excel in the realms of design, production, and seamless cabinet installation, showcasing our dedication to delivering superior quality.

What sets our cabinets apart? Engineered with a unique blend of opulent, stylish finishes and engineered furniture board, our cabinets redefine the balance between sophistication and durability. This distinctive design not only keeps acquisition costs at a minimum but also ensures a resilient and enduring product. The versatility of our design enables easy packing and shipping to any destination, facilitating a seamless process for retailers and customers alike – simplifying purchase, loading, and delivery to their respective job sites.

ER.

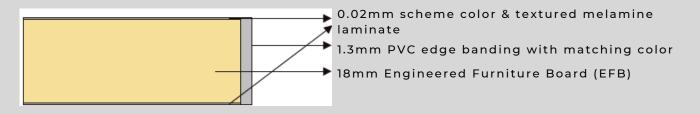


www.highlandcabinetryco.com


#### INTRODUCING OUR VERY OWN

### **Frameless Collection**

Presenting Highland Cabinetry Colorado's exclusive Frameless Collection – a novel range of European-styled cabinets meticulously crafted to enhance your kitchen and bathroom areas. Constructed with enduring melamine in the Classic doors and utilizing engineered furniture board in the Deluxe doors, these cabinets showcase modern frameless design that maximizes space efficiency while ensuring robust and refined aesthetics. The discreet hinges and full-overlay doors contribute to the sleek lines and minimalist allure characteristic of European cabinetry, bringing both style and practicality to your everyday life. At Highland Cabinetry Colorado, our dedication lies in crafting living spaces that seamlessly merge sophistication and innovation. This line exemplifies our commitment, offering adaptable cabinetry solutions for contemporary living. Enhance your living space with Highland Cabinetry Colorado – a fusion of superior craftsmanship and contemporary design, delivering an unparalleled home experience.



Product Specifications - Classic Series Doors						
Core Material	Core Material EPA Title VI compliant partical board					
Coating Finish	0.02mm melamine laminate					
Back Finish						
Edge Banding	1.3mm PVC edge banding with matching color & texture					
	Environemntally friendly material					
Features	Significant cost advantage					
reatures	Vivid wood texture & color					
	Never fading, no color difference between doors					



Product Specificatio	Product Specifications						
Core Material EPA Title VI Compliant medium density fiberboard.							
Coating Finish	0.45mm PET (polyethylene terephthalate) laminate.						
Back Finish	ack Finish 0.02mm white melamine laminate.						
Edge Banding	1.3mm PVC laser edge banding with matching color.						
Features	Moisture resistance, acid and alkali tolerant. Highgloss & vidi color finishes. Easy to clean. Anitbacterial, safe for direct food contact. Never fading, no color difference between doors.						

### **COLLECTION STRUCTURE**

Highland Cabinetry is designed for lasting use, crafted with care to meet precise standards using engineered furniture board. Our European Frameless collection features fully adjustable hinges and drawer glides with soft-close technology for a touch of luxury. We keep it simple yet reliable, ensuring that this line brings a touch of enduring style and convenience to your spaces.



### **Cabinet Structure**

- 1. Door Panel
- 2. 6-way adjustable soft-close hinge
- 3. 3/4" (18mm) melamine laminated shelf
- 4. 1/4" (6mm) back panel with top and bottom enforced rail
- 5. 3/4" (18mm) engineered furniture board side panels with toe kick
- 6. 5/8"(16mm) melamine laminated bottom & back panels of the drawer
- 7. Premium metal drawers with 90° sides
- 8. Confirmat connecting system for easy and more durable assembly
- 9. Full access 6-way adjustable soft-close drawer system

## THIS LIMITED WARRANTY IS SUBJECT TO ALL LIMITATIONS, EXCLUSIONS, DISCLAIMERS, APPROVAL, AND PROCEDURES.

As a direct manufacturer, Highland Cabinetry Colorado "HCC" is confident in the cabinets we sell. We stand behind our products and offer a one-of-a-kind Limited Lifetime Warranty. FIRST year immediate claim processing. Two (2) years + will have a 6-12 week lead time for processing. Proof of Purchase AND a Warranty Claim Form must be presented to begin the warranty claim process. If you have a warranty claim, please contact Highland Cabinetry Colorado at 303-576-6677 and fill out the Warranty Claim Form with a detailed description and pictures of the defects or damage you are experiencing with our products. Email the form, pictures, and details to warranty@highlandcabinetryco.com and upon receiving your email, we will let you know of our decision to repair or replace the defective product. DO NOT PROCEED TO THE NEXT STEP WITHOUT THE PRIOR WRITTEN CONSENT OF HIGHLAND CABINETRY COLORADO. HCC will be responsible for all shipping and handling fees if a valid claim is approved. Return of defective product, at the customer's expense, IS required for a replacement to be issued.

For a period of ONE YEAR from the original purchase date, HCC warrants to the original purchaser that cabinetry, door hinges, and drawer glides will be free from defects in material and workmanship under normal use and service. We will process these first-year claims as promptly as possible. This warranty is not transferable and only applicable to product used for single family owner occupied residential purposes. This warranty does not cover normal wear and tear, damage or defects caused by accidents, misused, or abused items, mishandled or improperly installed items, improperly stored items, customized or modified items, or items that are subject to extreme temperature or moisture level.

Upon entering the SECOND year, this warranty is extended to a Lifetime Warranty and all warranty claims processes will remain in effect. Proof of Purchase required. Please allow a 6–12-week lead time for processing these claims. These processing times for HCC warrants to the original purchaser that cabinetry, door hinges, and drawer glides will be free from defects in material and workmanship under normal use and service. Covers all products that are still available in our inventory and/or not discontinued.

Natural woods may vary in color and grain pattern. Just as no two trees are alike, no two pieces of wood are alike. The variation in color and grain pattern in the wood adds to its natural beauty and is not considered an imperfection. Environmental factors, including but not limited to artificial / natural light, moisture, cleaners, smoke, etc. may cause the darkening or mellowing of the cabinet over time. This is a natural process and can be expected. This warranty does not cover the natural aging or darkening / mellowing of wood color, the inherent growth characteristics of, or variation in wood.

Wood is wood, expansion and contraction still happens year after year as it compensates and adjusts to ever changing atmospheric humidity and temperature conditions. Therefore, warping of less than 1/4" is not considered a defect. The purchaser agrees to let doors that are warped 1/4" or more to hang for two seasons before replacement is requested. Typically, a door will return to its normal flat position once it is acclimated to temperature, and humidity conditions. Prior to requesting a replacement for a warped door, please be sure the door has been installed properly and hinges are adjusted correctly.

### LIMITED LIFETIME WARRANTY POLICY

Stain variations: since no two trees are the same, wood is a unique material with natural variations in grain, texture, and color. These variations may also cause considerable differences between old samples and new cabinets. Please Note: Newly produced cabinets will never be the same color as aged samples or cabinets. Color changes may occur in the finished wood products. As a result of exposure to light and other elements which are part of the aging process. These material variations and changes are not covered by this warranty.

Some of the cabinet lines feature a glazed finish which accentuates the door and drawer front profiles. This glaze is hand applied over a stain or paint and may, due to the nature of application, consist of random drips, runs, etc. As glazing is a hand applied process there will be variations in color and appearance from door to door and cabinet to cabinet. This is not considered a defect and is considered normal with hand applied finishes. Cabinet lines with painted surfaces may show fractures in the paint at the joints. This is normal and is not considered a defect.

At our discretion, we may elect to repair or replace a cabinet with a functionally equivalent product covered by this warranty. Some replacement parts are subject to stock availability and may differ from original parts received. Return of defective product IS required for a replacement to be issued. Repair parts or replacement parts are at the expense of Highland Cabinetry Colorado. This warranty does not include or cover the cost of installation, adjustments, removal, subsequent damage, or transportation of the defective product. This is regardless of whether work was performed by a contractor, service company, or yourself. To obtain service under this warranty, please contact the business from whom you purchased this product. A copy of the original purchaser's dated receipt must be submitted with all claims to preserve rights under this warranty.

This warranty is non-transferable. Highland Cabinetry Colorado reserves the right to inspect the claimed defective cabinets. No returns, replacements or repairs may be made without prior written consent.

This warranty is the sole warranty of Highland Cabinetry Colorado. No dealer, distributor or agent possesses any authority whatsoever to modify or enlarge the above warranty in any way.









### DELUXE COLORS



#### **GLOSS WHITE**

Gloss White redefines cabinet design with its modern, seamless profile. This option exudes timeless sophistication, perfect for elevating kitchens and bathrooms with durability and easy maintenance.



#### MATTE GREY

Matte Grey brings modern elegance to your kitchen or bathroom with its muted matte grey finish. Perfect for contemporary designs, it adds sophistication and a calming ambiance to your space.

#### MATTE WHITE

Matte White cabinets feature modern sophistication in matte white. Ideal for kitchen or bathroom remodels, adding a timeless and fresh touch to contemporary designs

### CLASSIC FINISHES

#### NATURAL OAK

Elevate your remodel with Natural Oak – a seamless, timeless cabinet design in light natural wood finish for sophistication, durability, and easy maintenance in kitchens and bathrooms.



#### WALNUT

Perfect for kitchens and bathrooms, they exude enduring charm while keeping maintenance hassle-free. Let your space reflect your unique style with a touch of Walnut sophistication.



Deluxe (PET) - Classic (Melamine)

### CUSTOM FINISHES & COLORS



HG = HIGH GLOSS | SM = SUPER MATTE | Please contact us for details.



## **Gloss White**





## **Matte Grey**





## **Matte White**





## **Natural Oak**



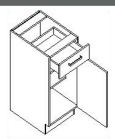


## Walnut





Base Cabinet



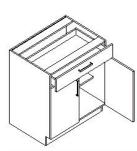
ltem	Box	Classic	Deluxe Classic		Deluxe
B12	401	40	81	97	147
B15	425	49	49 99 119		180
B18	448	57	115	138	209
B21	473	66	132	158	240
B24	517	77	77 155 186		282

\*One drawer one door style

\*6" height drawer and 24" height door

\*Drawer hardware price is included in BOX price

#### Base Cabinet



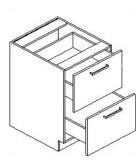
ltem	Box	Classic	Deluxe	Custom Classic	Custom Deluxe
B24DD	517	77	155	186	282
B27	540	86	173	207	315
B30	563	95	189	227	344
B33	585	103	206	247	375
B36	610	112	223	268	406

\*One drawer double doors style

\*6" height drawer and 24" height doors

\*Drawer hardware price is included in BOX price

#### 2-Drawers Base Cabinet



3-Drawers

	ltem	Box	Classic	Deluxe	Custom Classic	Custom Deluxe
Т	2DB12	523	40	81	97	147
Γ	2DB15	547	49	99	119	180
Γ	2DB18	573	57	115	138	209
Γ	2DB21	597	66	132	158	240
Γ	2DB24	619	74	148	178	270
Γ	2DB27	645	83	166	200	303
Γ	2DB30	669	91	182	219	332
Γ	2DB33	694	100	200	239	363
	2DB36	718	108	217	260	394

istom

\*Two equal height drawers style (15")

\*Drawer hardware price is included in BOX price

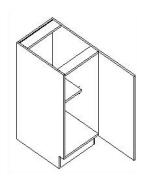
\*Drawer hardware is separately packed

rs Base Cabinet	ltem	Вох	Classic	Deluxe	Custom Classic	Custom Deluxe
$\sim$	3DB12	658	44	87	105	159
	3DB15	691	52	105	125	190
	3DB18	722	61	122	146	221
(///»)	3DB21	751	69	139	166	252
	3DB24	784	77	155	186	282
	3DB30	845	95	189	227	344
	3DB36	907	112	223	268	406
$\times$	*6", 12" & 12" h	eight draw	ers seamen	ted from top	)	

\*Drawer hardware price is included in BOX price \*Drawer hardware is separately packed



#### Base Full Door Cabinet



ltem	Box	Classic	Deluxe	Custom Classic	Custom Deluxe				
B09FHD	246	29	57						
B12FHD	261	37	37 74 89   45 90 108		135				
B15FHD	278	45			164				
B18FHD	295	54	54 108 13		197				
B21FHD	312	62	62 124 149		226				
B24FHD	349	74	74 148 17		270				

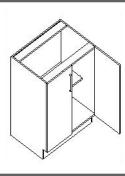
\*Full height one door style

Base Cabinet - Pull Out Trash Can	ltem	Box	Classic	Deluxe	Custom Classic	Custom Deluxe
	BWBK	295	54	108	130	197



Trash Kit	512
*Only available	in 18 inch

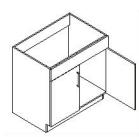
#### Base Full Door Cabinet



ltem	Box	Classic	Deluxe	Custom Classic	Custom Deluxe
B24FHDD	349	74	148	178	270
B27FHD	365	83 166		200	303
B30FHD	383	91	182	219	332
B33FHD	399	100	200	239	363
B36FHD	415	108	217	260	394

\*Full height double doors style

#### Sink Base Cabinet



ltem	Box	Classic	Deluxe	Custom Classic	Custom Deluxe
SB30	314	95	189	227	344
SB33	323	103	206	247	375
SB36	333	112	223 268		406
SB39	366	121	242	291	441

\*6" height false drawer panel on top

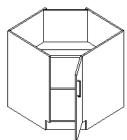
\*Double doors style

https://highlandcabinetryco.com/



Special Sink Base Cabinet	ltem	Box	Classic	Deluxe	Custom Classic	Custom Deluxe
$\wedge$	FSM36	422	83	166	200	303
	* FSM is for Fa * Door Height:	•	ink,			

Comer Sink Base Cabinet	ltem	Box	Classic	Deluxe	Custom Classic	Custom Deluxe
	CSB36	694	54	108	130	197



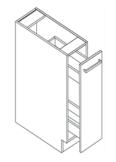
\*Corner sink base: 36" on both sides from the wall

Base Microwave Cabinet	ltem	Box	Classic	Deluxe	Custom Classic	Custom Deluxe
$\sim$	BMC27	518	35	70	84	128
	BMC30	543	49	99	119	180

\*Open space height=18"

\*12" height drawer on the bottom

#### Base Spice Rack Cabinet



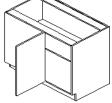
	ltem	Box	Classic	Deluxe	Custom Classic	Custom Deluxe
T	SP09L	523	29	57	68	104
ſ	SP09R	523	29	57	68	104
	SP12L	569	37	74	89	135
ſ	SP12R	569	37	74	89	135

\*Door and Hardware is preassembled with box \*Price of hardware is included



Base Lazy Susan Cabinet	ltem	Box	Classic	Deluxe	Custom Classic	Custom Deluxe
	BLS33	698	57	115	138	209
	BLS36	751	74	148	178	270
	*Price of Lazy \$	Susan hard BLS36- Tray	ware is not	included		

Base Blind Corner Cabinet	Item	Box	Classic	Deluxe	Custom Classic	Custom Deluxe
	BBC42	540	54	108	130	197
	BBC42 Filler		28	56	67	102



\*42" width cabinet applies 18" width door

\*Cabinet box is L/R reversiable

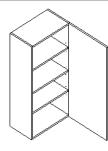


Wall Cabinet 30"H & 36"H	Item	Box	Classic	Deluxe	Custom Classic	Custom Deluxe
	W1230	205	37	74	89	135
	W1530	221	45	90	108	164
	W1830	238	54	108	130	197
~	W2130	255	62	124	149	226
	W2430	292	74	148	178	270
	W1236	223	44	88	106	161
	W1536	239	54	108	130	197
	W1836	257	65	130	156	237
	W2136	275	74	148	178	270
	W2436	313	88	176	211	320

\*One door style

\*30" and 36" height cabinets have 2 adjustable shelves

Wall Cabinet 42"H



ltem	Box	Classic	Deluxe	Custom Classic	Custom Deluxe
W1242	264	51	103	123	187
W1542	284	62	124	149	226
W1842	305	74	148	178	270
W2142	326	86	173	207	315
W2442	379	102	203	244	370

\*One door style

\*42" height cabinets have 3 adjustable shelves



	W24
	W2
	W3
$\sim$	W3
	W3
	W24
	W2
	W3
	W3
	W3
$\checkmark$	*0.11

Wall Cabinet 30"H & 36"H

W2430DD	292	74	148	178	270
W2730	308	83	166	200	303
W3030	326	91	182	219	332
W3330	341	100	200	239	363
W3630	358	108	217	260	394
W2436DD	313	88	176	211	320
W2736	330	98	197	236	358
W3036	347	108	217	260	394
W3336	364	119	238	285	432
W3636	380	129	257	309	469

Deluxe

\*Double doors style

ltem

\*30" and 36" height cabinets have 2 adjustable shelves



	ltem	Box	Classic	Deluxe	Custom Classic	Custom Deluxe
Т	W2442DD	379	102	203	244	370
	W2742	399	113	226	271	412
I	W3042	418	125	250	300	455
	W3342	440	137	275	329	500
	W3642	460	149	298	358	543

\*Double door style

\*42" height cabinets have 3 adjustable shelves

Wall Cabinet 24" Depth	ltem	Box	Classic	Deluxe	Custom Classic	Custom Deluxe
	W361224	318	48	95	114	173
	W361524	334	57	115	138	209
	W361824	352	68	136	163	247
	W362124	371	77	155	186	282
	*No shelf					
$\mathbf{Y}$	W302424	415	74	148	178	270
	W362424	459	88	176	211	320
	*Double door st	tyle				

\*24" height cabinets have one shelf

Wall Bridge Cabinet	ltem	Box	Classic	Deluxe	Custom Classic	Custom Deluxe
	W3012	201	40	81	97	147
	W3015	212	49	99	119	180
	W3018	221	57	115	138	209
	W3021	233	66	132	158	240
	*No shelf					
	W3612	219	48	95	114	173
· · ·	W3615	231	57	115	138	209
$\rightarrow$	W3618	240	68	136	163	247
$\sim$	W3621	254	77	155	186	282
	*No shelf					
	W3024	274	74	148	178	270
	W3624	298	88	176	211	320

\*Double door style

\*24" height cabinets have one shelf

\*All other height cabinets have no shelf

#### https://highlandcabinetryco.com/



Auminum Frame Glass Door	ltem	Box	Classic	Deluxe	Custom Classic	Custom Deluxe
	W1530GD	221	78	156	187	284
	W1536GD	239	89	178	213	323
The second se	W1542GD	284	101	201	242	367
and the second se	W1830GD	238	87	174	209	316
the second se	W1836GD	257	99	199	238	361
	W1842GD	305	112	223	268	406
	W3030GD	326	156	312	374	567
	W3036GD	347	178	355	426	647
	W3042GD	418	201	403	483	733
	W3630GD	358	174	348	417	633
	W3636GD	380	199	397	477	723
	W3642GD	460	223	447	536	813

ltem	Box	Classic	Deluxe	Custom Classic	Custom Deluxe
WBC3030	340	57	115	138	209
WBC3036	371	68	136	163	247
WBC3042	413	77	155	186	282
	WBC3030 WBC3036	WBC3030 340 WBC3036 371	WBC3030 340 57   WBC3036 371 68	WBC3030 340 57 115   WBC3036 371 68 136	Item Box Classic Deluxe Classic   WBC3030 340 57 115 138   WBC3036 371 68 136 163

WBC3030 Filler	28	56	67	102
WBC3036 Filler	34	68	82	124
WBC3042 Filler	39	79	95	144

\*15" width doors and 6" width filler

\*Cabinet box is L/R reversiable \*30" & 36" height cabinets have 2 shelves

\*42" height cabinets have 3 shelves

		1
X	/	-
	-	and the second se

Wall Single Lift Cabinet

ltem	Box	Classic	Deluxe	Custom Classic	Custom Deluxe
WL3012	159	37	74	89	135
WL3612	176	44	88	106	161
WL3015	169	45	90	108	164
WL3615	188	54	108	130	197
WL3018	181	54	108	130	197
WL3618	199	65	130	156	237

Classic

74

88

102

Deluxe

148

176

203

Classic

178

211

244

Deluxe

270

320

370

\*One door, lift up style

ltem

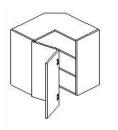
WLS2430

WLS2436

WLS2442

\*Two attached doors

#### Wall Lazy Susan Cabinet



\*30" & 36" height cabinets have 2 shelves

Box

534

567

654

\*42" height cabinets have 3 shelves



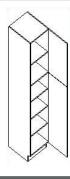
Wall Diagonal Cabinet	Item	Box	Classic	Deluxe	Custom Classic	Custom Deluxe
	WDC2430	442	54	108	130	197
$\langle \rangle$	WDC2436	475	65	130	156	237
	WDC2442	568	74	148	178	270
	*20" & 26" boigh	t o obinoto	have 2 abo	l voo		

\*30" & 36" height cabinets have 2 shelves

\*42" height cabinets have 3 shelves

\*Hinge open angle=45°

Pantry Cabinet	
----------------	--

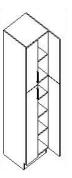


Item	Box	Classic	Deluxe	Custom Classic	Custom Deluxe
PC1884	766	156	312	374	567
PC1890	794	165	331	397	602
PC1896	823	175	351	421	638
PC2484	909	216	431	518	785
PC2490	940	229	459	551	835
PC2496	968	243	485	583	884
	PC1884 PC1890 PC1896 PC2484 PC2490	PC1884 766   PC1890 794   PC1896 823   PC2484 909   PC2490 940	PC1884 766 156   PC1890 794 165   PC1896 823 175   PC2484 909 216   PC2490 940 229	PC1884 766 156 312   PC1890 794 165 331   PC1896 823 175 351   PC2484 909 216 431   PC2490 940 229 459	Item Box Classic Deluxe Classic   PC1884 766 156 312 374   PC1890 794 165 331 397   PC1896 823 175 351 421   PC2484 909 216 431 518   PC2490 940 229 459 551

\*Height of pantry include feet's height

\*Double doors style, lower doors are 49 1/2" height

Pantry Cabinet



Item	Box	Classic	Deluxe	Custom Classic	Custom Deluxe
PC2484DD	909	216	431	518	785
PC2490DD	940	229	459	551	835
PC2496DD	968	243	485	583	884
PC3084	999	263	526	632	958
PC3090	1029	280	561	673	1020
PC3096	1060	297	595	714	1082

\*Height of pantry include feet's height

\*Quadruple doors style, lower doors are 49 1/2" height

Micro-Oven Tall Cabinet	Item	Box	Classic	Deluxe	Custom Classic	Custom Deluxe
$\sim$	MOC3084	1272	141	281	337	512
$\langle \rangle$	MOC3090	1302	157	314	377	572
	MOC3096	1332	174	349	418	635
	**** * * * *					

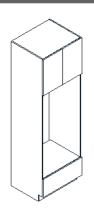
\*Height of pantry include feet's height

\*Two equal drawers: 11 7/8" height

\*Appliance cut-out height is 43" 1/4 - 46" 1/4



~		0	•
Oven	l all	ca	hine
		Ju	



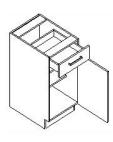
ltem	Box	Classic	Deluxe	Classic	Deluxe
DOC3084	1052	103	206	247	375
DOC3090	1057	120	240	288	437
DOC3096	1102	137	275	329	500

\*Height of pantry include feet's height

\*Single drawer: 12" height

\*Appliance cut-out height is 52 1/4"

Vonit	Doo o	Cabina
vaniu	/ Dase	Cabine



ltem	Box	Classic	Deluxe	Custom Classic	Custom Deluxe
VB12	398	40	81	97	147
VB15	402	49	99	119	180
VB18	425	57	115	138	209
VB21	447	66	132	158	240

\*One drawer one door style

\*6" height drawer and 24" height door

\*Drawer hardware price is included in BOX price

Vanity 3-Drawers	Bas
Cabinet	



Vanity Sink Bas

ltem	Box	Classic	Deluxe	Custom Classic	Custom Deluxe
VDB12	642	44	87	105	159
VDB15	672	52	105	125	190
VDB18	701	61	122	146	221
VDB21	732	69	139	166	252
VDB24	762	77	155	186	282

\*6",12" & 12" height drawers segmented from top \*Drawer hardware price is included in BOX price \*Drawer hardware is separately packed

e Cabinet	ltem	Box	Classic	Deluxe	Custom Classic	Custom Deluxe
	VSB24	275	77	155	186	282
	VSB24DD	275	77	155	186	282
۹	VSB27	282	86	173	207	315
	VSB30	292	95	189	227	344
	VSB33	303	105	209	251	380
	VSB36	309	112	223	268	406

\*6" height dummy drawer panel on top

\*Double doors style (except VSB24 single door)



Classic

61

Custom

Classic

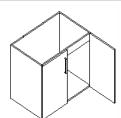
146

Custom

Deluxe

221

#### Floating Vanity Base Cabinet



FVB24 326 \*One full height door

Box

ltem

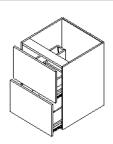
FVB24DD	326	61	122	146	221
FVB30	347	67	135	162	246
FVB36	357	74	148	178	270

Deluxe

122

\*Two full height doors

#### Floating Vanity Drawer Cabinet



ltem	Box	Classic	Deluxe	Custom Classic	Custom Deluxe
FVD12	507	34	<mark>68</mark>	82	124
FVD15	536	40	81	97	147
FVD18	565	48	95	114	173
FVD21	593	54	108	130	197
FVD24	615	61	122	146	221
FVD27	641	68	136	163	247
FVD30	668	74	148	178	270
FVD33	694	81	162	195	296
FVD36	720	88	176	211	320

\*Two equal height (12") drawer fronts

\*Upper drawers apply normal height drawer hardware

\*Drawer hardware price is included in BOX price

\*Drawer hardware is separately packed



https://highlandcabinetryco.com/



### Accessory MSRP List

Island Base Panel	ltem	Classic	Deluxe	Custom Classic	Custom Deluxe	Size	
	IBEP24	88	176	211	320	25 5/8" x 34 1/2"	
	IBEP36	126	253	303	460	37 5/8" x 34 1/2"	
	IBEP48	166	333	399	605	49 1/2" x 34 1/2"	

\* Same material as door panel, 3/4" thickness

Match End Panel	ltem	Classic	Deluxe	Custom Classic	Custom Deluxe	Size	
1	BFD22	76	151	181	275	21 3/4" x 34 1/2"	
/	BFD25	88	176	211	320	25 5/8" x 34 1/2"	
	FD1330	39	78	93	142	12 3/4" x 30"	
	FD1336	45	90	108	164	12 3/4" x 36"	
	FD1342	53	106	128	194	12 3/4" x 42"	
	REP8425	199	398	478	724	25" x 84 x 3/4"	
	REP9025	212	425	510	773	25" x 90 x 3/4"	
	REP9625	227	454	545	826	25" x 96 x 3/4"	
$\vee$	PNL34.5x96x3/						
	4	317	634	760	1153		

\* Same material as door panel, 3/4" thickness

Filler	ltem	Classic	Deluxe	Custom Classic	Custom Deluxe	
	WF330	14	29	34	52	
	WF336	18	35	42	64	
	WF342	19	39	47	71	
	WF630	28	56	67	102	
	WF636	34	68	82	124	
	WF642	39	79	95	144	
	WF396	45	89	107	163	
	WF696	90	181	217	329	
	*One extra pan *Same materia		•			I

		1	~	
đ	1	/	1	
ø	$\ll$		1	$\partial$
	/	Y		A
		V	A	-

Roll Out Tray

ltem	MSRP
ROT15	191
ROT18	205
ROT21	220
ROT24	234
ROT27	248
ROT30	263
ROT33	278
ROT36	293

RO136 233 \*Item number indicates applicable cabinet width

Floating Shelf	ltem	Classic	Deluxe	Custom Classic	Custom Deluxe	
	FS30	169	247	406	450	
	FS36	206	319	495	581	
30'/36"						

Toe Kick	ltem	Classic	Deluxe	Custom Classic	Custom Deluxe	
	TK8	50	101	121	183	

https://highlandcabinetryco.com/



### Get in touch with us!



### 303.576.6677



sales@highlandcabinetryco.com

www.highlandcabinetryco.com





### Showroom, Sales & Euro Warehouse

14501 E Moncrieff Pl Aurora, CO 80011

#### **Distribution Center** 8251 Quintero St, Commerce City, CO 80022



### WWW.HIGHLANDCABINETRYCO.COM